Assessing and Controlling Risks from Dermal Exposures

Jennifer Sahmel, MPH, CIH, CSP Insight Exposure and Risk Sciences

Yuma Pacific

January 19, 2018



Dermal Exposure and Risk: Why Do We Care?

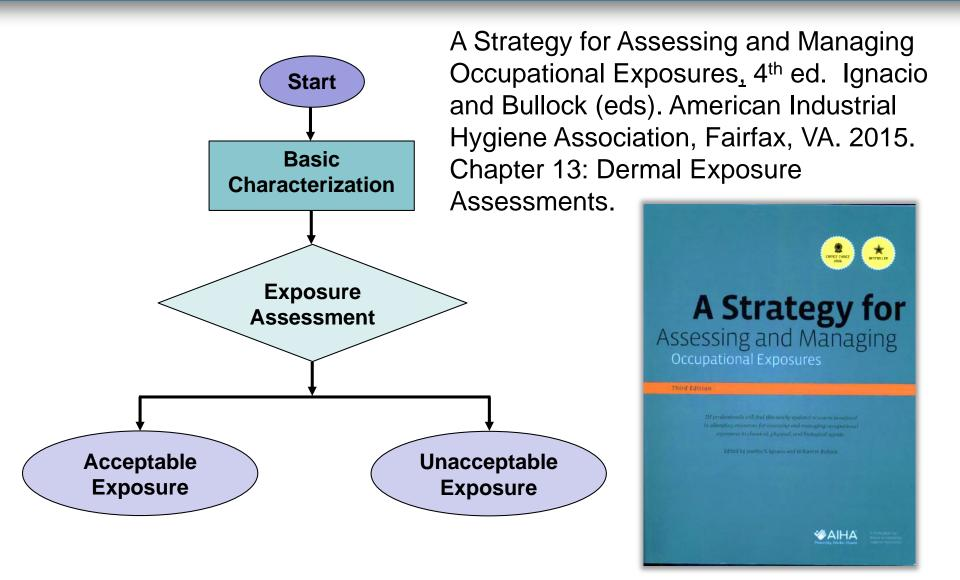
- In 2010, <u>34,400</u> recordable skin diseases were reported by BLS, compared to only 19,300 respiratory illnesses
- According to NIOSH, "Standardized methods are currently lacking for measuring and assessing skin exposures"
- Dermal exposure needs are noted in a number of the NIOSH NORA goals, including for:
 - Agriculture, Forestry and Fishing Sector
 - Construction
 - Healthcare and Social Assistance
 - Manufacturing
 - Oil and Gas Extraction
 - Immune, Infectious, and Dermal Crossover Sector



Dermal Risk Management

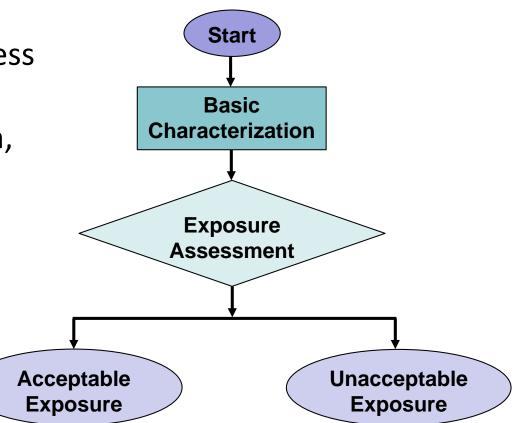
- What methods do you currently use to make judgments about dermal exposures and risk?
- What are the key criteria that should be used to determine dermal exposure and risk?
- What kinds of factors influence your dermal exposure judgments?
- What are the best controls?

AIHA's Exposure Assessment Strategy



The EAS Strategy: Dermal Exposures

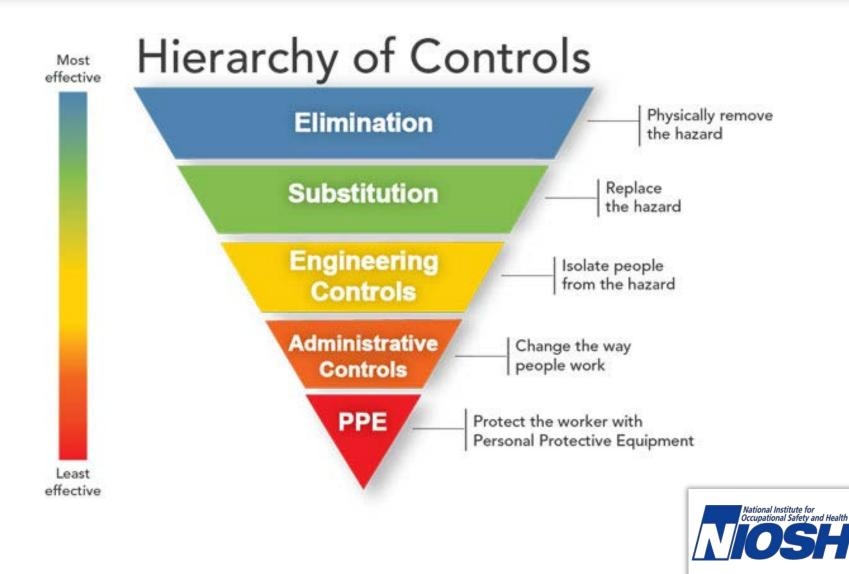
- The EAS process is a systematic, cyclical process for anticipation, identification, evaluation, and control
- For dermal exposures, cycle is incomplete for many agents



The EAS Strategy: Dermal Exposures

- Dermal exposures should be evaluated in the same manner as inhalation exposures:
 - 1. Basic characterization systematic approach
 - 2. Definition of Similar Exposure Groups (SEGs) using dermal exposure factors
 - 3. Determination of criteria for judging acceptability of dermal exposures (acceptable, unacceptable, uncertain)
 - 4. Methods for collecting data to evaluate uncertain exposures

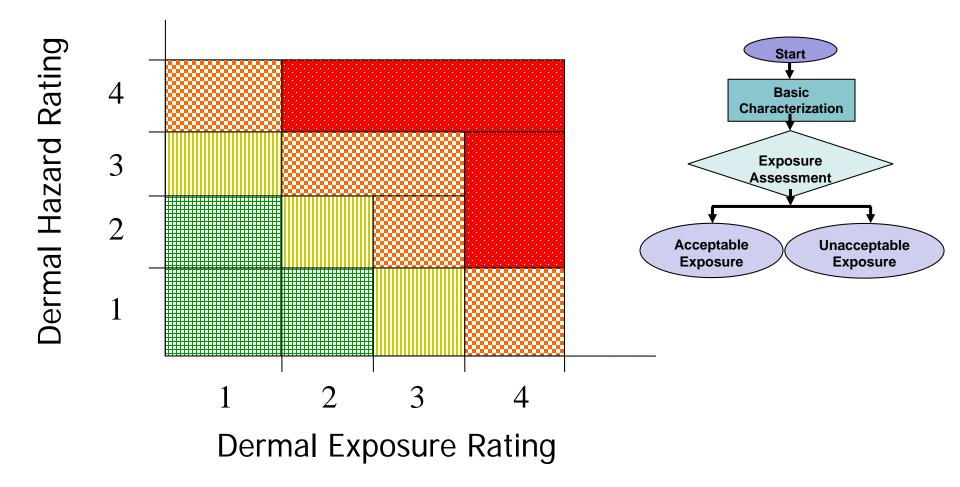
Dermal Exposures: The <u>SAME</u> Hierarchy of Controls



Some Common Dermal Exposure Assessment Models

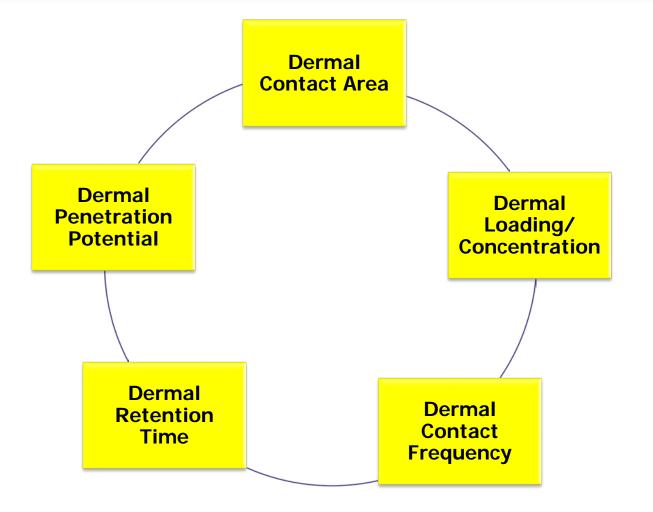
- EPA 1992: dermal uptake based on simple molecule properties (Potts and Guy; revised Robinson)
- RISKOFDERM 2002: dermal contact and uptake based on description of workplace using default descriptors
- DREAM 2003: semi-quantitative model based on dermal contact and uptake characteristics
- EPA models by office: various approaches to dermal exposure, mainly to soil and water
- AIHA models: qualitative model and simple additive quantitative loading model
- Dermal DNELs: worst case surface area and uptake model

Qualitative Dermal Exposure Assessment

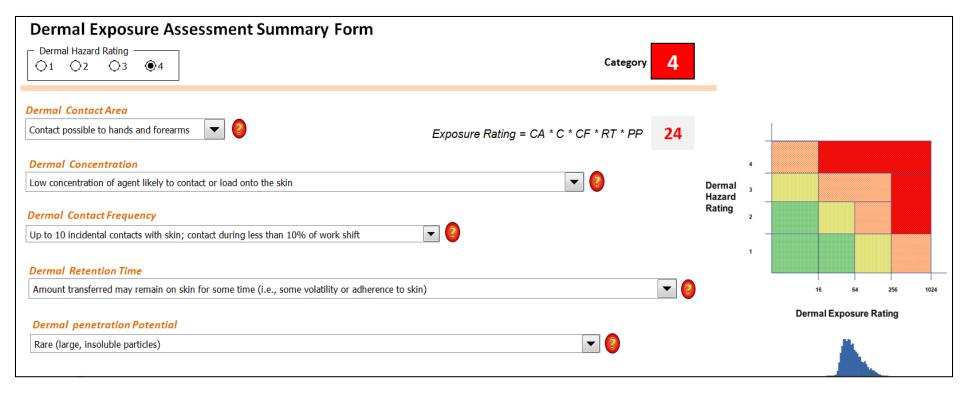


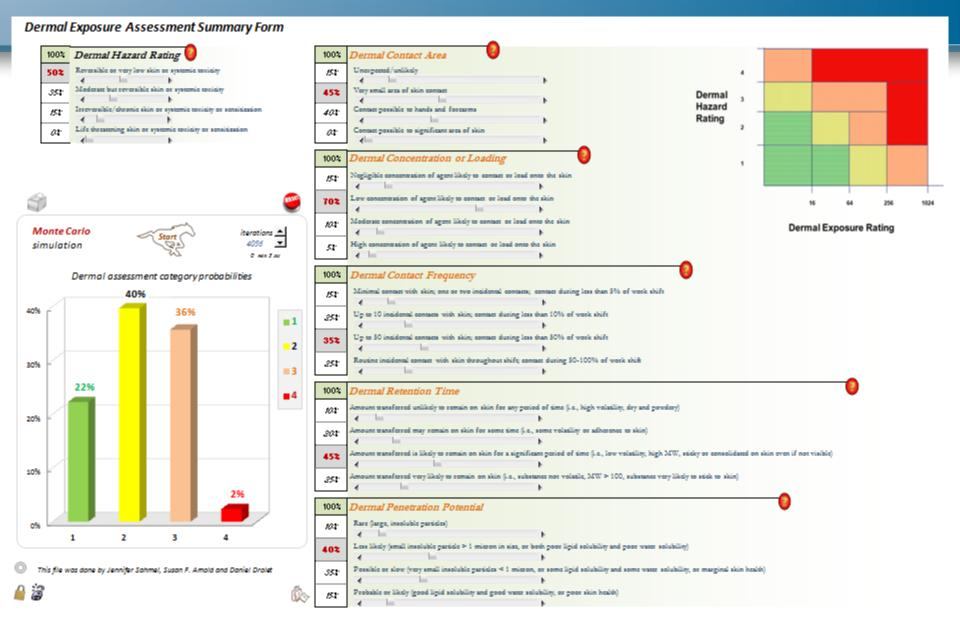
Dermal Exposure Assessment Heuristics

Use a *Heuristics* approach to characterize the following five dermal exposure determinants:



AIHA: Qualitative Dermal Judgment Tool





Quantitative Exposure Judgment

Category	OEL vs. Dermal Estimate (X)
1	X < 10% of OEL
2	10% of OEL < X < 50% of OEL
3	50% of OEL < X < OEL
4	OEL < X

AIHA's EASC Model for Dermal Exposure

D = (S)(Q)(WF)(FQ)(ABS)


- D = potential dose (mg/day)
- S = surface area of contact (cm²)
- Q = amount retained on the skin (mg/cm²)
- WF = C = concentration of chemical (percent by weight) FQ = number of contact events per day (<u>additive</u>)
- ABS = absorption (default 100% absorption into skin; or empirically derived data may be appropriate)

Ignacio and Bullock, eds. A Strategy for Assessing and Managing Occupational Exposures, 3rd ed. Fairfax, VA: AIHA Press, 2006. Appendix II: Dermal Exposure Assessments.

15

AIHA Dermal Default Model Parameters

- 1. Frequency of contact (FQ) can be readily counted or estimated through observation
- 2. Weight fraction (WF) of the chemical may be listed on the MSDS or can be estimated
- 3. Surface area (S) can be estimated using the EPA's Exposure Factors Handbook (EFH)
- 4. Amount retained/loading (Q) can be measured through dermal sampling
- Absorption (ABS) can be estimated using a tool called IH SkinPerm

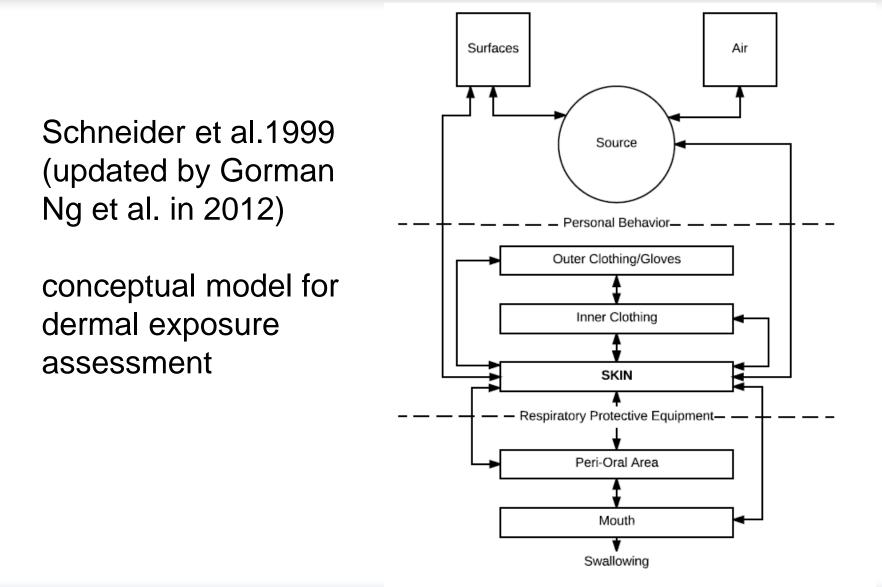


Dermal OEL Equivalent: Calculation

- In some cases, an existing airborne OEL can be used to evaluate semi-quantitative data for dermal exposures
- Inhalation rates: 11-19 m³ air inhaled/day (moderate activity – U.S. EPA Exposure Factors Handbook); 10 m3/day is a conservative value

OEL (mg/m³) x 10 m³ air inhaled/day = mg/day

Conceptual Model for Dermal Exposure Assessment



Schneider: Pathways for Dermal Transfer

- 1. Object-to-skin
- 2. Skin-to-skin
- 3. Skin-to-clothing
- 4. Skin-to-surface
- 5. Skin-to-gloves
- 6. Skin-to-saliva

Schneider et al. (1999): Some Key Conclusions

- "With the model structure, limited or non-existing methods for measuring relevant compartment mass or transport processes have been identified."
- "A clear distinction must be made between mass in a compartment and transport of mass. Direct measurement of mass transport must be based on an appropriate theoretical model."

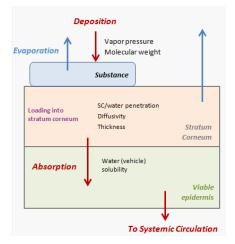
Qualitative vs. Quantitative Dermal Models

- Qualitative and semiquantitative models currently use rating schemes or exposure/transfer indices to characterize exposure
- Qualitative: 1-4
- Semi-quantitative: 0 >1000

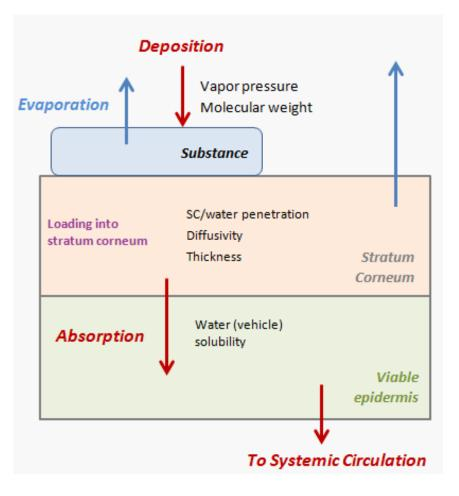
- Quantitative estimates of dermal exposure:
- Loading on the skin: μg/cm²
- Absorption or uptake into the skin: µg/cm²-hr

More Advanced Models Exist to Estimate Skin Absorption and Penetration

- Penetration of chemicals through the skin is complex, so models are extremely helpful to assist us in getting an estimate of the mass which may be systemically available
- IH SkinPerm is available to help run these models
- It is important to understand the principles and limitations behind the models



AIHA's IH SkinPerm: Tools to Estimate Skin Absorption and Penetration



Dermal Judgments Workshop: Key Findings

- Results indicated that model-predicted judgment category output improved most significantly following <u>training and use of dermal loading measurement data</u>
- Addition of dermal uptake training and modeling tool did not decrease accuracy in the model-predicted judgment category
- With scenario and agent-specific quantitative dermal loading data, a majority of participants were able to select the correct exposure category

Risk Management and Design of Controls



Chris Packham and Enviroderm (UK): "Eliminate the Obvious"

- No Contact = No Problem
- Shield to control splashes, splatters
- Limit use of sprays
- Use containment
- Don't put their hands in it
- Don't expose skin to contaminants



Examples: Design of Dermal Controls

 Use of a toilet plunger cap to prevent dripping from above



Dermal Controls

- Think Beyond Personal Protective Equipment!
- Isolation
- Substitution
- Housekeeping








HSE Dermal Exposure Prevention



Health and Safety Executive

Managing skin exposure risks at work



HSG262 (Second edition) Published 2015 Many materials used at work can affect the skin or can pass through the skin and cause diseases elsewhere in the body. If you are an employer, health and safety adviser, trainer or safety representative, this book provides practical advice to help you prevent these disabling diseases. It covers the protective role of the skin, ill health arising from skin exposure, recognising potential skin exposure in your workplace, and managing skin exposure to prevent disease.

Many employers don't realise they have legal duties to assess the health risks from skin exposure to hazardous substances at work. This book can help you comply with those duties by preventing or controlling exposure to the hazards by using and maintaining suitable controls.

There is advice on assessing and managing risks, reducing contact with harmful materials, choosing the right protective equipment and skincare products, and checking for early signs of skin disease.

The document also contains a series of case studies drawn from a wide range of industries.

The guidance in this edition has been refreshed and references updated.

HSE: Dermal Hazard Controls





HSE: Dermal Hazard Controls



Figure 6 A floor coating being applied by a worker who is kneeling down and using a shorthandled spreader



Figure 7 With the help of a long-handled spreader, an adequate safe working distance has been applied, reducing the likelihood of contact with the coating. It reduces the potential for back problems too

Combinations of Controls

- PPE will often be required to supplement engineering controls
- Training and Education
- PPE must be appropriate
- Not just any glove will do
- Biological monitoring



Questions?

- Thank You!
- Jennifer.Sahmel@Insightrisk.com

